

Datacard®

SD and **CD** Series Card Printers

For Printers Using the Datacard XPS Driver

USB and **Network** Installation Instructions

Quick Install Guide



Contents

Step 1: Prepare the Printer	
(A): Single Hopper Printers	2
(B): Multi-Hopper Printers	4
Step 2: Plug In and Power On the Printer	6
Step 3: Set Up the PC	7
Step 4: Install the Printer	
(A): Install a USB Printer	9
(B): Install a Network Printer	11
Step 5: Install ID Software Printer Plug-In	14
Step 6: Print Sample Card	15

Installation Steps



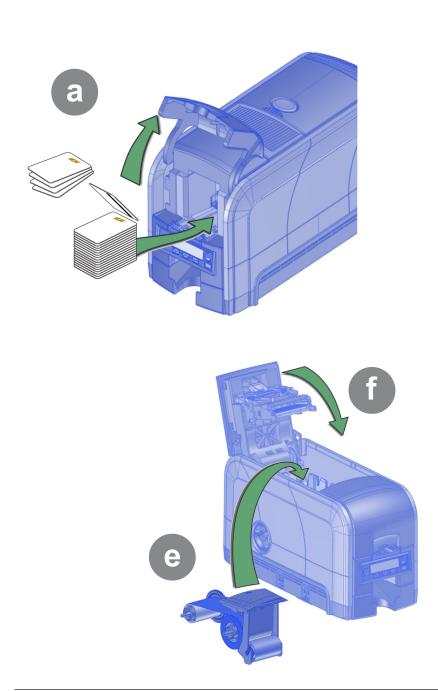


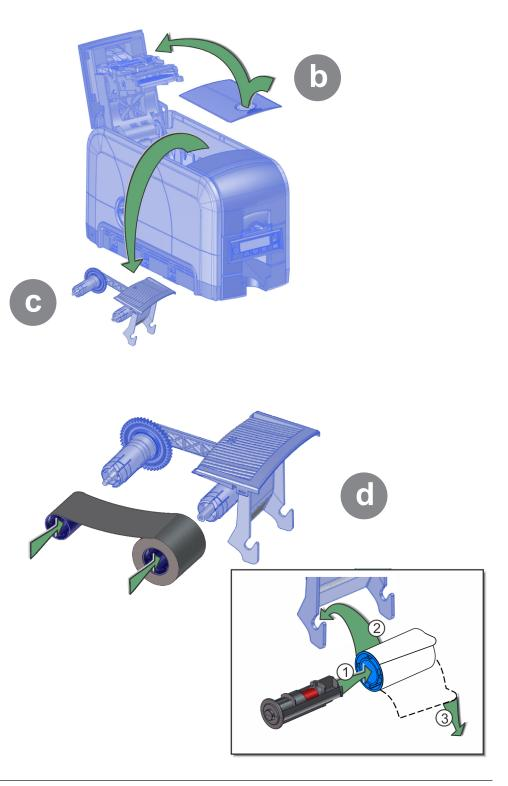


*Supplies sold separately

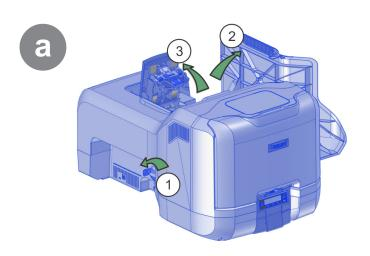
The printer must be used as installed and recommended by the printer manufacturer. You may not modify the printer or how it is used without written permission. Changes or modifications not expressly approved by the party responsible for compliance could void the user's authority to operate the equipment.

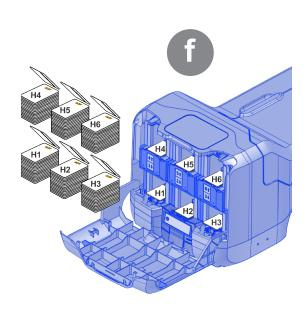
Step I(A): Prepare the Printer— Single Hopper Printers

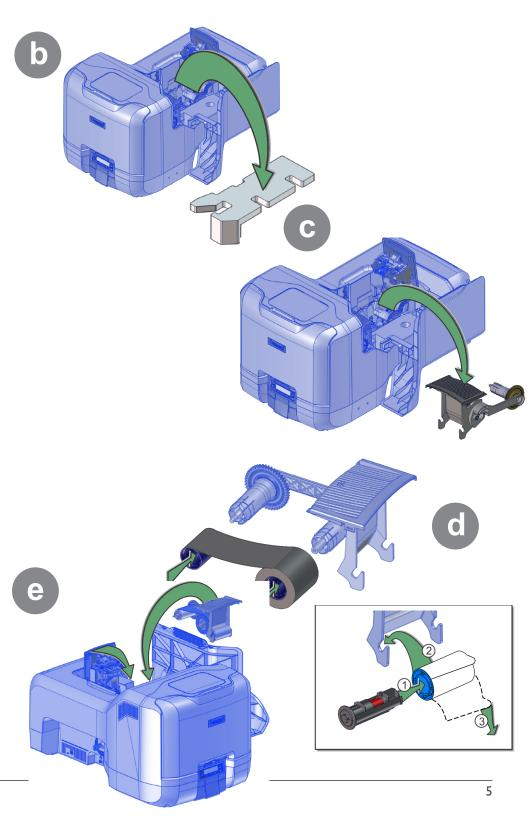




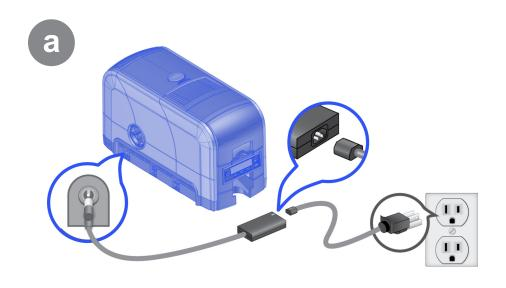
Step I(B): Prepare the Printer— Multi-Hopper Printers

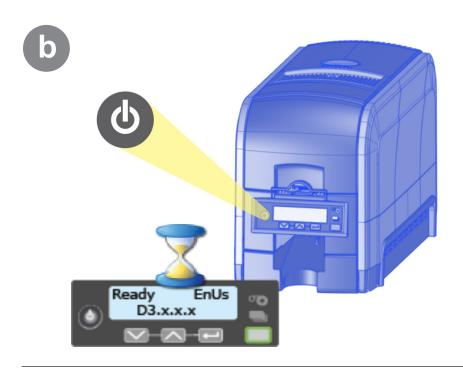






Step 2: Plug In and Power On the Printer





Step 3: Set Up the PC







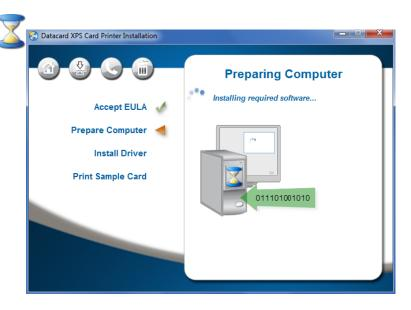


Step 3: Set Up the PC – continued





d



Continue with "Step 4(A): Install a USB Printer" on page 9 OR "Step 4(B): Install a Network Printer" on page 11

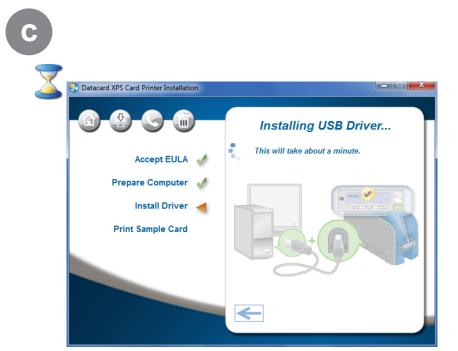
Step 4(A): Install a USB Printer

a



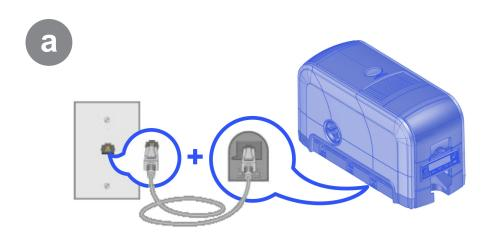


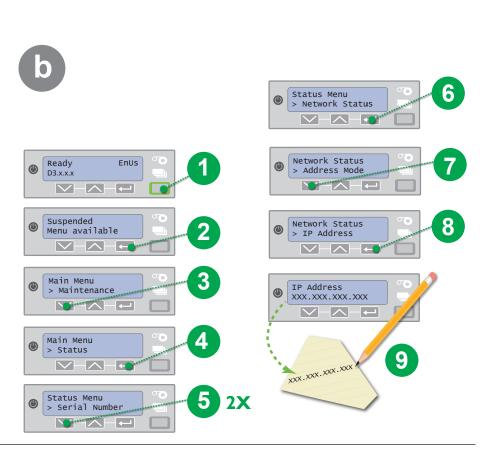
Step 4(A): Install a USB Printer - continued




Go To "Step 5: Install ID Software Printer Plug-In" on page 14

Step 4(B): Install a Network Printer





Step 4(B): Install a Network Printer – continued

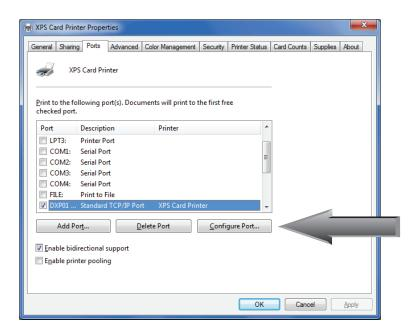




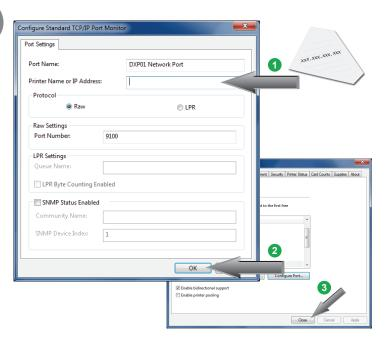


Step 4(B): Install a Network Printer - continued





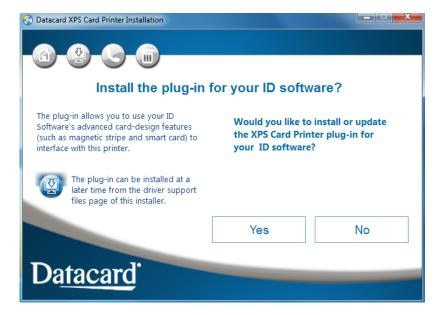




Go To "Step 5: Install ID Software Printer Plug-In" on page 14

Step 5: Install ID Software Printer Plug-In (Optional)






Step 6: Print Sample Card

a







Warning: This product contains chemicals, including lead, known to the State of California to cause cancer, and birth defects or other reproductive harm. Wash hands after handling.

Datacard®

11111 Bren Road West Minnetonka, Minnesota 55343 952.933.1223 • 952.933.7971 Fax www.datacard.com/id